

# **Deep Cycle AGM Batteries**

## C12-55XDA (12V / 55Ah)



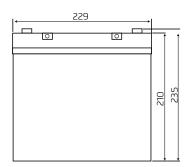
Century AGM Deep Cycle Batteries are the ultimate in deep cycle battery performance, designed to provide longer life and dependable deep cycling capability in the harshest of operating conditions and environments.

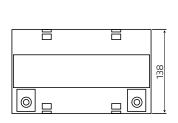
The Century Deep Cycle AGM range utilises Absorbed Glass Mat (AGM) technology which absorbs the liquid electrolyte within highly porous glass fibre mat separators. This eliminates loose electrolyte whilst the sealed maintenance free design prevents acid leaks and the need for on-going maintenance. Extra strong grid designs, superior active paste material and robust internal components ensure lower self discharge, superior vibration resistance, longer cycle life and improved recharge capabilities.


Century Deep Cycle AGM batteries are ideal for use in applications where fast recharge, and superior deep cycle capabilities are required, such as recreational vehicles and accessories, dual battery systems, golf carts, electric wheel chairs, mobility scooters and marine systems.

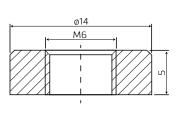
### **Product Specification** Cells Weight Approx. 18.0 kg Voltage 12 Max. Discharge Current 550 A (5 sec) 55Ah@20hr-rate to 1.75V per cell @ 25°C Internal Resistance Approx. 6mΩ Capacity Discharge:-20°C~60°C M6 Insert **Terminal** Charge: 0°C~50°C **Operating Temperature Range Container Material** A.B.S. (UL94-HB) Storage: -20°C~60°C **Normal Operating Temperature** Recommended Max. Charging 25°C + 5°C 16.5A Range - Current Limit Float Charging Voltage 13.6 to 13.8 VDC/unit Average at 25°C **Equalisation & Cycle Service** 14.6 to 14.8VDC/unit Average at 25°C Century AGM batteries can be stored for more than Self Discharge 6 months at 25°C. Self-discharge rate less than 3% per Note: Warranty void if mounted under bonnet month at 25°C. Please charge batteries before using

**Unit:** mm **Dimension:** 229 (L) x 138 (W) x 210 (H) x 235 (TH)









Discharge Curre	Discharge Current VS Discharge Voltage							
Final Discharge Voltage V/Cell	1.75V	1.75V 1.70V						
Discharge Current	(A) ≤0.2C	0.2C< (A) <1.0C	(A) ≥1.0C					

Charge the batteries at least once a month every six months, if they are stored at 25°C

Charging Method					
Constant Voltage	-0.2Cx2h+2.4~2.45V/Cellx24h,Max.Current 0.3CA				

11.1V

### Constant Current Discharge Characteristics: A (25°C) F.V/Time 5MIN 10MIN 15MIN 30MIN 1HR 2HR 3HR 4HR 5HR 8HR 10HR 20HR 9.60V 189.6 98.84 60.72 34.32 19.46 13.78 11.40 8.976 6.559 5.546 2.933 135.8 10.0V 184.5 129.3 96.81 59.72 34.16 19.31 13.73 11.35 8.923 6.505 5.492 2.879 10.2V 173.9 124.7 95.29 59.19 33.84 19.16 13.62 11.30 8.870 6.452 5.439 2.826 10.5V 156.1 115.1 90.73 57.71 33.53 19.01 13.57 11.19 8.765 6.399 5.386 2.773 13.20 10.8V 140.9 104.9 83.64 55.18 32.74 18.66 10.93 8.606 6.292 5.332 2.719

18.36

12.62

10.40

8.237

6.025

5.172

2.559

### Constant Power Discharge Characteristics: W (25°C)

75.02

51.69

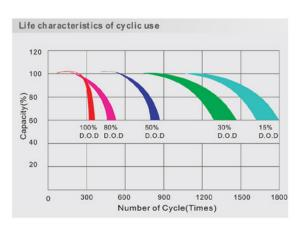
31.10

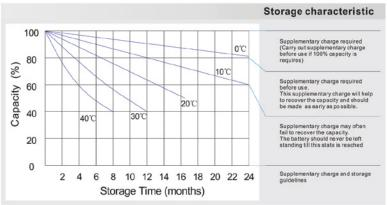
93.8

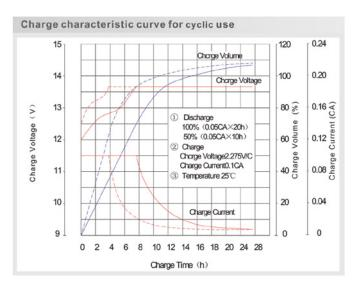
F.V/Time	5MIN	10MIN	15MIN	30MIN	1HR	2HR	3HR	4HR	5HR	8HR	10HR	20HR
9.60V	1975	1445	1064	685.2	392.5	230.2	159.0	131.8	103.9	76.11	62.36	32.94
10.0V	1935	1380	1041	676.7	390.6	229.3	158.7	131.5	103.3	75.79	61.72	32.62
10.2V	1827	1334	1027	668.8	387.8	227.2	157.8	130.8	103.0	75.15	61.40	32.30
10.5V	1645	1232	979.6	653.6	384.0	225.1	156.8	129.9	102.0	74.51	60.76	31.98
10.8V	1480	1119	900.1	623.8	374.5	221.8	153.0	126.4	100.4	72.91	60.12	31.66
11.1V	1277	993.8	803.7	584.5	354.8	211.6	145.4	120.4	95.36	70.35	58.20	30.38

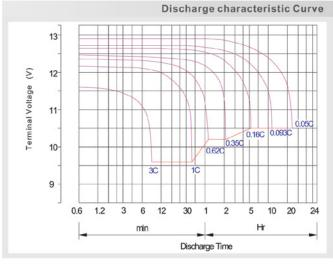
All mentioned values are average values.

122.7











**Battery Disposal** 

This battery is 98% recyclable. Help create a cleaner planet, return your used battery to the original place of purchase or your nearest CenturyYuasa approved Battery Recycling Centre.

